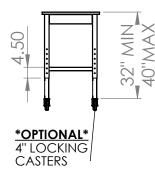
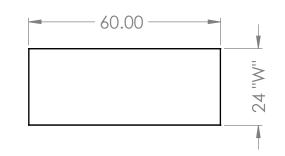
COUNTERTOP WITH FRAME

STAINLESS STEEL FLAT COUNTERTOP WITH ADJUSTABLE STAINLESS STEEL FRAME

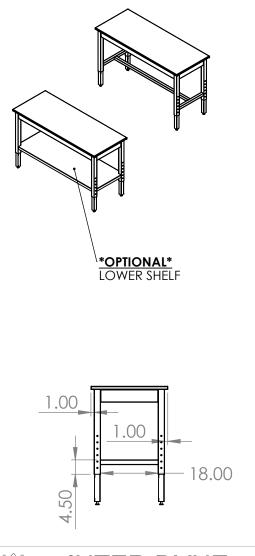
COUNTERTOP WITH FRAME

- 60"L X 24"W X 1"T
- S/S 2" X 2" SQ TUBING ADJUSTABLE LEGS
- S/S 1.5" X 1.5" SQ TUBING STRECHERS
- S/S 4" WELD ON RAILS ON ALL FOUR SIDES
- 4 ADJUSTABLE LEVELER FEET
- ALSO AVAILABLE IN 30" & 36" DEPTHS
- <u>*OPTIONAL*</u> S/S -FIXED/REMOVABLE LOWER SHELF
- <u>*OPTIONAL*</u> 4" LOCKING
 CASTERS INSTEAD OF LEVELER
 FEET





28" MIN 36" MAX



| | REV. | REVISION DESCRIPTION | DRAWN | CHECKED | DATE | COMMENTS: | - AMA | | R DYNE |
|--|------|-----------------------------|-------|---------|------|----------------|---------------|--------------|--|
| DIMENSIONS ARE IN INCHES TOLERANCES: | А | SUBMITTALS SENT | ASR | | // | HAT CHANNEL | | | |
| ANGULAR ±2.50° ONE-PLACE ±0.5 TWO-PLACE ±0.13 | | | | | | AND SOUND | | | STEMS, INC |
| | | | | | | DEADENER TO | | Phone: 231-7 | I., Norton Shores, MI 49441 99-8760 Fax: 231-799-9690 |
| PROPRIETARY AND CONFIDENTIAL THE INFORMATION CONTAINED IN | | | | | | BE APPLIED IN | PART NO. | | |
| THIS DRAWING IS THE SOLE PROPERTY OF INTER DYNE SYSTEMS. | | | | | | FINAL ASSEMBLY | | 1 010 | |
| ANY REPRODUCTION IN PART OR | | | | | | | 60 X 24 X | I - CIO | P - ADJ - FRAME |
| AS A WHOLE WITHOUT THE WRITTEN PERMISSION OF INTER DYNE | | | | | | QTY: N/A | | _ | |
| SYSTEMS IS PROHIBITED. | | | | | | | MATERIAL: 16G | A | FINISH: 304 #4 |

1.00

8

4

54

 $\cap C$

1.00

PRODUCT DIMENSIONS