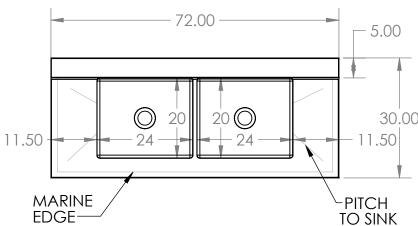
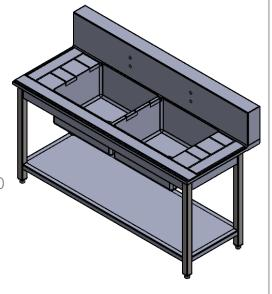
"SCUL-2B-DLX" 2 BOWL SCULLERY DELUXE

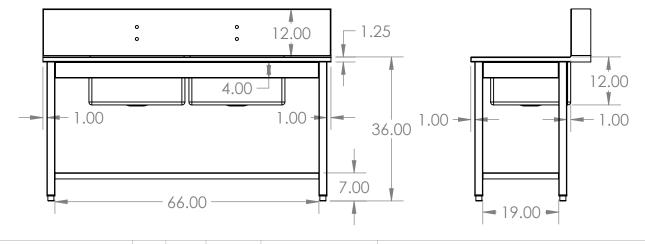
Stainless steel scullery with 2 integral sink bowl and *optional Fixed or Removable Lower Shelf

Features

- 14GA Construction
- 2" x 2" Square Tubing Legs
- 1.5" x 1.5" Square Tubing Stretchers
- 4" Front & Side Aprons
- Adjustable Height Bullet Feet
- *Please see SCUL- or -RFD drawings for additional options







		REV.	REVISION DESCRIPTION	DRAWN	CHECKED	DATE	COMMENTS:	nAA22		ER DYNE
	DIMENSIONS ARE IN INCHES TOLERANCES: ANGULAR <u>+</u> 2.50°	А	SUBMITTALS SENT	ASR		05/20/22	HAT CHANNEL			
	ONE-PLACE ±0.5 TWO-PLACE ±0.13						AND SOUND			STEMS, INC
						DEADENER TO		Phone: 231-7	Phone: 231-799-8760 Fax: 231-799-9690	
	PROPRIETARY AND CONFIDENTIAL THE INFORMATION CONTAINED IN						BE APPLIED IN	PART NO.		
	THIS DRAWING IS THE SOLE PROPERTY OF INTER DYNE SYSTEMS.						FINAL ASSEMBLY	SCUL-72-2B-DLX		
	ANY REPRODUCTION IN PART OR AS A WHOLE WITHOUT THE WRITTEN						QTY:	JCUL-/Z-ZD-DLA		
	PERMISSION OF INTER DYNE SYSTEMS IS PROHIBITED.							MATERIAL: 14	IGA	FINISH: 304 #4