"SCUL-1B-DLX" 1 BOWL SCULLERY DELUXE

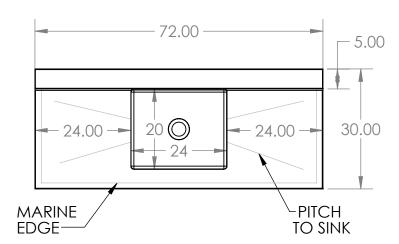
Stainless steel scullery with 1 integral sink bowl and *optional Fixed or Removable Lower Shelf

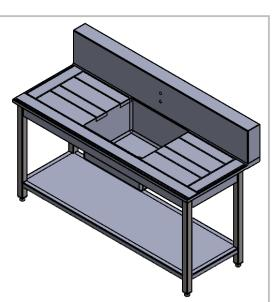
Features

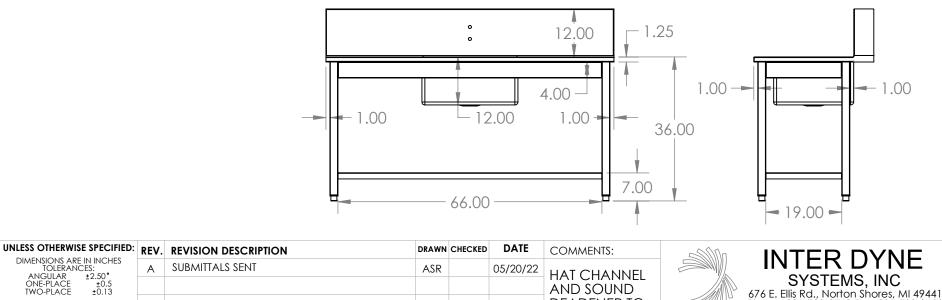
DIMENSIONS ARE IN INCHES TOLERANCES:

А

- 14GA Construction ٠
- 2" x 2" Square Tubing Legs ٠
- 1.5" x 1.5" Square ٠ **Tubing Stretchers**
- 4" Front & Side Aprons ٠
- Adjustable Height Bullet Feet ٠
- *Please see SCUL- or -RFD • drawings for additional options







ANGULAR ±2.50° ONE-PLACE ±0.5 TWO-PLACE ±0.13			hat Channel And Sound Deadener to			STEMS, INC I., Norton Shores, MI 49441 '99-8760 Fax: 231-799-9690
PROPRIETARY AND CONFIDENTIAL THE INFORMATION CONTAINED IN THIS DRAWING IS THE SOLE			BE APPLIED IN FINAL ASSEMBLY	PART NO).	
PROPERTY OF INTER DYNE SYSTEMS.				SCUL-72-1B-DLX		
ANY REPRODUCTION IN PART OR AS A WHOLE WITHOUT THE WRITTEN			OTV.			
PERMISSION OF INTER DYNE SYSTEMS IS PROHIBITED.			QTY:	MATERIAL:	14GA	FINISH: 304 #4