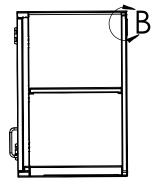
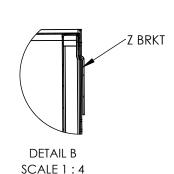
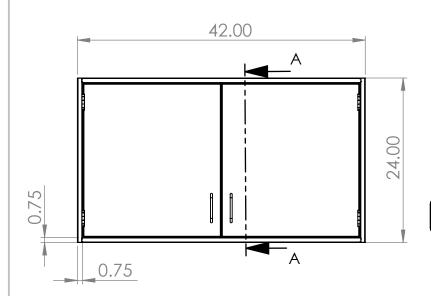
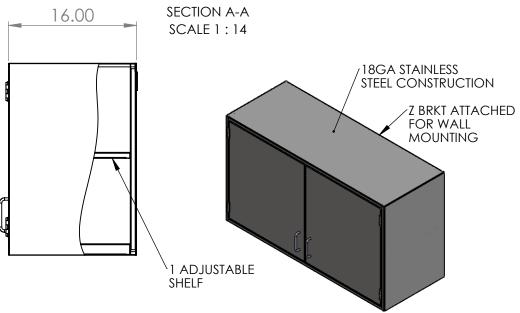
PRODUCT DIMENSIONS









	UNLESS OTHERWISE SPECIFIED:	REV.	REVISION DESCRIPTION	DRAWN	CHECKED	DATE	COMMENTS:	200		
	DIMENSIONS ARE IN INCHES TOLERANCES: ANGULAR ±2,50°	A	SUBMITTALS SENT	ASR		//	CONTINIENTO.		INI	上上
	ANGULAR ±2.50° ONE-PLACE ±0.5 TWO-PLACE ±0.13								SY 676 E. Ellis Ro	
	PROPRIETARY AND CONFIDENTIAL								Phone: 231-	
	THE INFORMATION CONTAINED IN THIS DRAWING IS THE SOLE							PART NO.		
	PROPERTY OF INTER DYNE SYSTEMS. ANY REPRODUCTION IN PART OR								SWC2	44
A	AS A WHOLE WITHOUT THE WRITTEN PERMISSION OF INTER DYNE SYSTEMS IS PROHIBITED.						QTY: N/A	MATERIAL: 180		FIN

R DYNE

TEMS, INC Norton Shores, MI 49441 9-8760 Fax: 231-799-9690

42-16

FINISH: 304 #4