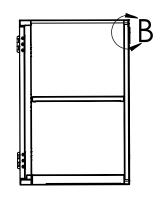
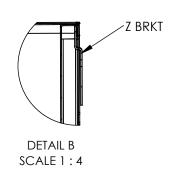
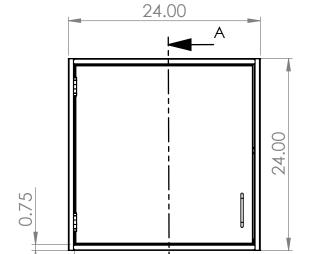
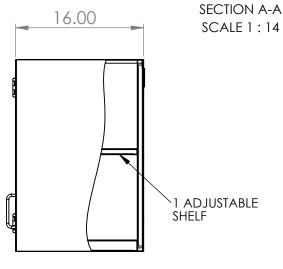
PRODUCT DIMENSIONS

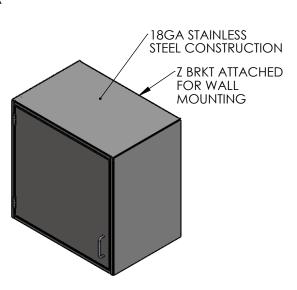






0.75





	UNLESS OTHERWISE SPECIFIED:	REV.	REVISION DESCRIPTION	DRAWN	CHECKED	DATE	COMMENTS:		ER DYNE
	DIMENSIONS ARE IN INCHES TOLERANCES: ANGULAR ±2.50°	Α	SUBMITTALS SENT	ASR		//			
	ANGULAR ±2.50° ONE-PLACE ±0.5 TWO-PLACE ±0.13								'STEMS, INC d., Norton Shores, MI 49441
	PROPRIETARY AND CONFIDENTIAL THE INFORMATION CONTAINED IN							676 E. Ellis R Phone: 231	-799-8760 Fax: 231-799-9690
								SWC2424-LH-16	
	THIS DRAWING IS THE SOLE PROPERTY OF INTER DYNE SYSTEMS.								
	ANY REPRODUCTION IN PART OR AS A WHOLE WITHOUT THE WRITTEN						OTV: NI /A		
PERMISSION OF INTER DYNE SYSTEMS IS PROHIBITED.						QTY: N/A	MATERIAL: 18GA	FINISH: 304 #4	