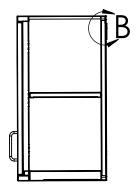
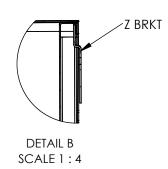
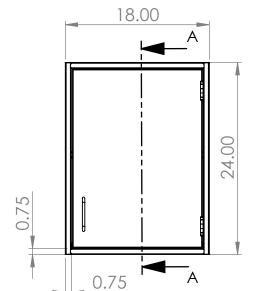
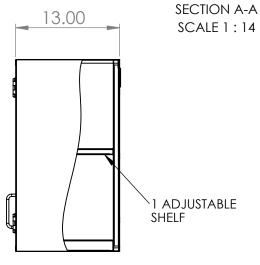
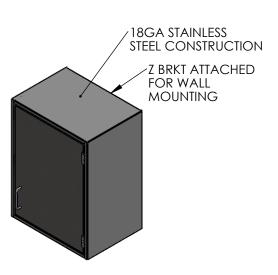
PRODUCT DIMENSIONS











		REV.	REVISION DESCRIPTION	DRAWN	CHECKED	DATE	COMMENTS:	nIII	INITI	
	DIMENSIONS ARE IN INCHES TOLERANCES: ANGULAR ±2.50° ONE-PLACE ±0.5 TWO-PLACE ±0.13	Α	SUBMITTALS SENT	ASR		//			INTER DYNE	
									SYSTEMS, INC 676 E. Ellis Rd., Norton Shores, MI 49441 Phone: 231-799-8760 Fax: 231-799-9690	
	PROPRIETARY AND CONFIDENTIAL							· ·	1110116, 231-7	777-0700 Tax. 231-777-7070
	THE INFORMATION CONTAINED IN							PART NO.		
	THIS DRAWING IS THE SOLE							SWC2418-RH		
	PROPERTY OF INTER DYNE SYSTEMS.									
	ANY REPRODUCTION IN PART OR							3VVC2410-KIT		
	AS A WHOLE WITHOUT THE WRITTEN						OTV. NI / A			
	PERMISSION OF INTER DYNE SYSTEMS IS PROHIBITED.						QTY: N/A	A A TEDIAL 100		ED HOLL COA HA
								MATERIAL: 180	ÞΑ	FINISH: 304 #4