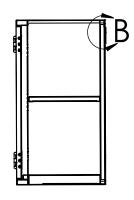
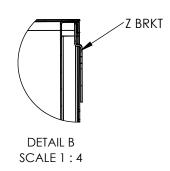
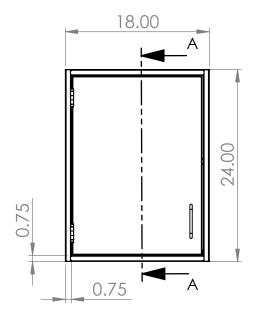
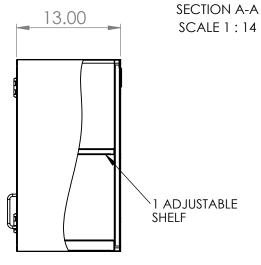
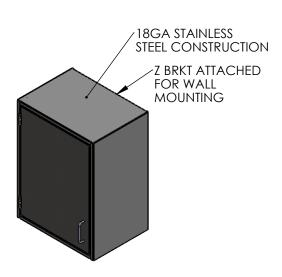
## PRODUCT DIMENSIONS











	REV.	REVISION DESCRIPTION	DRAWN	CHECKED	DATE	COMMENTS:	nAlles	INITI	ER DYNE
DIMENSIONS ARE IN INCHES TOLERANCES:	Α	SUBMITTALS SENT	ASR		//				
ANGULAR ±2.50° ONE-PLACE ±0.5 TWO-PLACE ±0.13									STEMS, INC
IWO-FLACE ±0.13								6/6 E. Ellis Ro Phone: 231-7	d., Norton Shores, MI 49441 799-8760 Fax: 231-799-9690
PROPRIETARY AND CONFIDENTIAL									
THE INFORMATION CONTAINED IN							PART NO.		
THIS DRAWING IS THE SOLE									
PROPERTY OF INTER DYNE SYSTEMS.								SWC24	/1Q   ∐
ANY REPRODUCTION IN PART OR								300C2	+ 1 O-LI I
AS A WHOLE WITHOUT THE WRITTEN						OTV. NI / A			
PERMISSION OF INTER DYNE						QTY: N/A	MATERIAL: 180	2 A	FINISH: <b>304</b> #4
SYSTEMS IS PROHIBITED.							IVIAILNIAL. IO	<b>7</b> M	Ι ΙΙΝΙΟΙ Ι. 304 π4