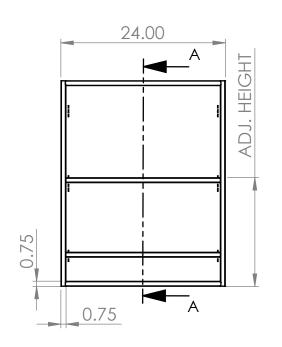
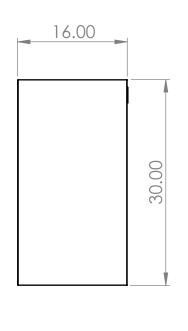
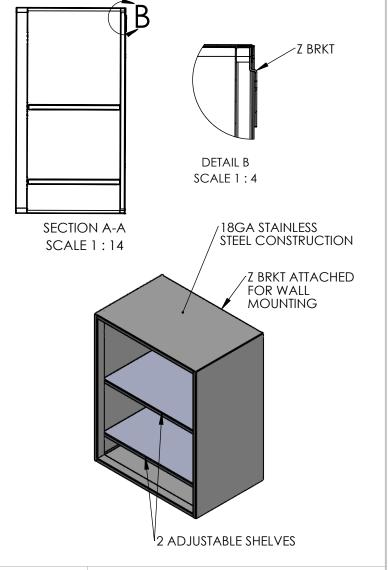
## PRODUCT DIMENSIONS







	REV.	REVISION DESCRIPTION	DRAWN	CHECKED	DATE	COMMENTS:	MA INTED DVNE
DIMENSIONS ARE IN INCHES TOLERANCES:	Α	SUBMITTALS SENT	ASR		//		INTER DYNE
ANGULAR ±2.50° ONE-PLACE ±0.5 TWO-PLACE ±0.13							SYSTEMS, INC
1WO-1 B/CE 20.10							676 E. Ellis Rd., Norton Shores, MI 49441 Phone: 231-799-8760 Fax: 231-799-9690
PROPRIETARY AND CONFIDENTIAL							
THE INFORMATION CONTAINED IN							PART NO.
THIS DRAWING IS THE SOLE							
PROPERTY OF INTER DYNE SYSTEMS.							SWC3024-OF-16
ANY REPRODUCTION IN PART OR							3 V V C 3 U Z <del>4</del> - O I - I O
AS A WHOLE WITHOUT THE WRITTEN						OTV. NI / A	
PERMISSION OF INTER DYNE						QTY: N/A	AAATEDIAL 10CA EINIGIL 204 #4
SYSTEMS IS PROHIBITED.							MATERIAL: 18GA FINISH: 304 #4