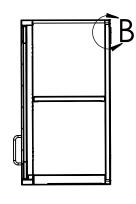
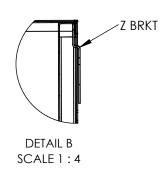
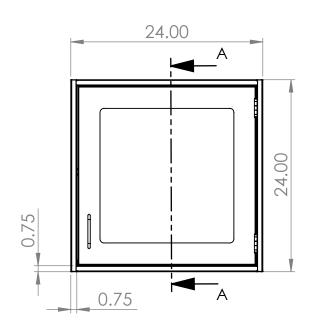
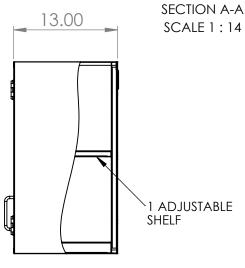
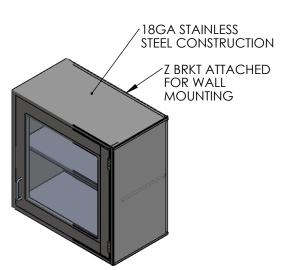
PRODUCT DIMENSIONS











	UNLESS OTHERWISE SPECIFIED:	REV.	REVISION DESCRIPTION	DRAWN	CHECKED	DATE	COMMENTS:	n//	n INITI	ED DVNE	
	DIMENSIONS ARE IN INCHES TOLERANCES:	Α	SUBMITTALS SENT	ASR		//			//	ER DYNE	
	ANGULAR ±2.50° ONE-PLACE ±0.5 TWO-PLACE ±0.13								SY	STEMS, INC	
TWO-I EACE 10.13						1	676 E. Ellis Rd., Norton Shores, MI 49441 Phone: 231-799-8760 Fax: 231-799-9690				
- 1	PROPRIETARY AND CONFIDENTIAL						1	v			
- 1	THE INFORMATION CONTAINED IN							PART NO	Э.		
- 1	THIS DRAWING IS THE SOLE										
- [1	PROPERTY OF INTER DYNE SYSTEMS. ANY REPRODUCTION IN PART OR								CVCOVA		
- 1								SWC2424-GD-RH			
- 1	AS A WHOLE WITHOUT THE WRITTEN						OTV. NI / A				
PERMISSION OF INTER DYNE SYSTEMS IS PROHIBITED.						QTY: N/A	MATERIAL:	18GA	FINISH: 304 # 4		