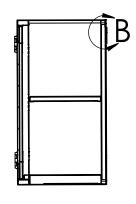
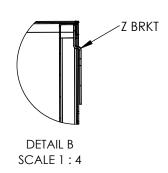
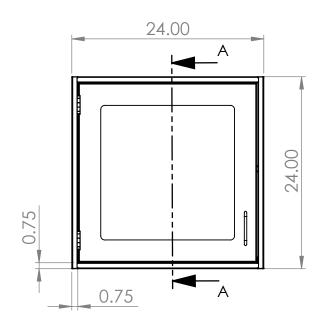
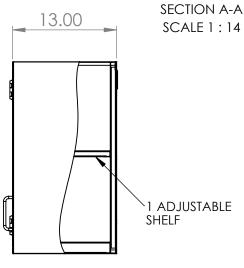
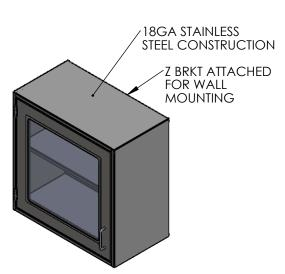
## PRODUCT DIMENSIONS











_ '	UNLESS OTHERWISE SPECIFIED:	REV.	REVISION DESCRIPTION	DRAWN	CHECKED	DATE	COMMENTS:	nn n	n INIT	
	DIMENSIONS ARE IN INCHES TOLERANCES:	Α	SUBMITTALS SENT	ASR		//			//	ER DYNE
	ANGULAR ±2.50° ONE-PLACE ±0.5 TWO-PLACE ±0.13								SY	STEMS, INC
	PROPRIETARY AND CONFIDENTIAL						_	676 E. Ellis Rd., Norton Shores, MI 49441 Phone: 231-799-8760 Fax: 231-799-9690		
1.								v		
- 1 1	THE INFORMATION CONTAINED IN							PART NO	Э.	
	THIS DRAWING IS THE SOLE								•	
F	PROPERTY OF INTER DYNE SYSTEMS.								C/V/CJ/V/3	$\Lambda \subset D \sqcup \Box$
	ANY REPRODUCTION IN PART OR							SWC2424-GD-LH		
1	AS A WHOLE WITHOUT THE WRITTEN						OTV. NI / A			
PERMISSION OF INTER DYNE SYSTEMS IS PROHIBITED.						QTY: N/A	MATERIAL:	18GA	FINISH: <b>304 #4</b>	