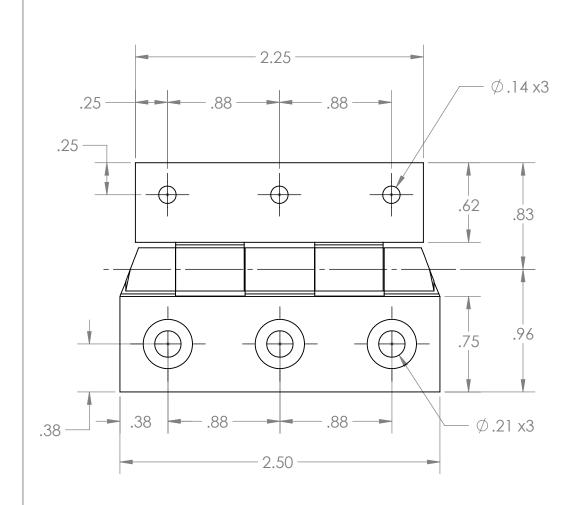
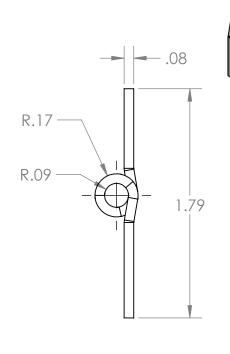


		REV.	REVISION DESCRIPTION	DRAWN	CHECKED	DATE	COMMENTS:		
	DIMENSIONS ARE IN INCHES TOLERANCES:	Α	SUBMITTALS SENT	JJF		01/11/21			ER DYNE
	ANGULAR ±2.50° ONE-PLACE ±0.5 TWO-PLACE ±0.13								STEMS, INC
								676 E. Ellis R Phone: 231-	d., Norton Shores, MI 49441 -799-8760 Fax: 231-799-9690
	OPRIETARY AND CONFIDENTIAL INFORMATION CONTAINED IN							PART NO.	
100	THIS DRAWING IS THE SOLE							PARI NO.	
	OPERTY OF INTER DYNE SYSTEMS.							DOLIND I	BASE NUT
	Y REPRODUCTION IN PART OR							KOUND	DASE NOT
	A WHOLE WITHOUT THE WRITTEN PERMISSION OF INTER DYNE						QTY: N/A		
	SYSTEMS IS PROHIBITED.						Q11.11/A	MATERIAL:	FINISH:





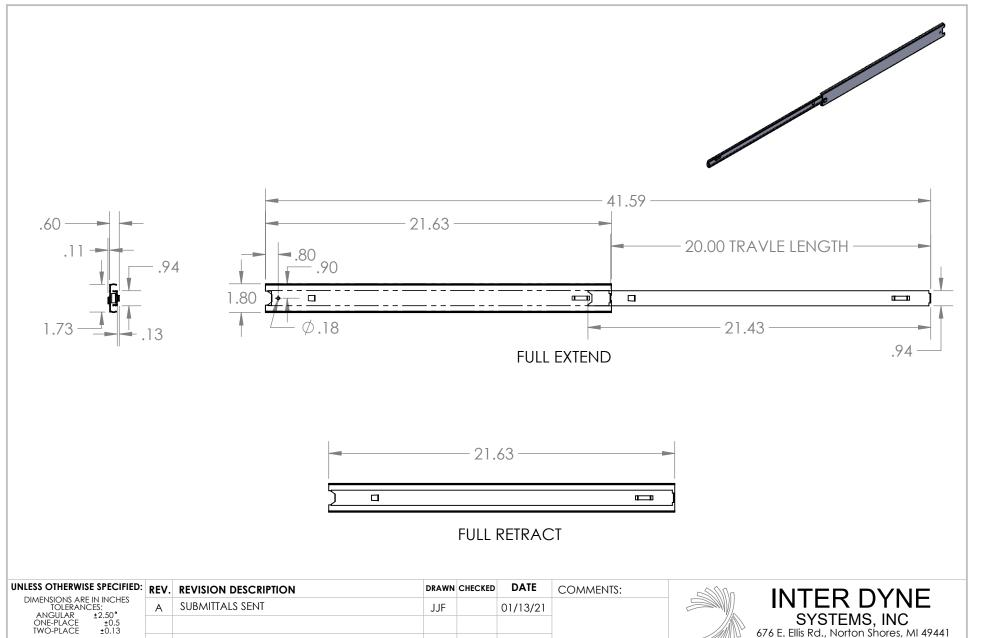
	REV.	REVISION DESCRIPTION	DRAWN	CHECKED	DATE	COMMENTS:
DIMENSIONS ARE IN INCHES TOLERANCES: ANGULAR ±2.50°	Α	SUBMITTALS SENT	JJF		01/14/21	.98" \$/\$ 5-
ONE-PLACE ±0.5 TWO-PLACE ±0.13						KNUCKLE HINGE
						.187" DIA. PIN
PROPRIETARY AND CONFIDENTIAL						INSTITUTIONAL-
THE INFORMATION CONTAINED IN						STYLE RADIUSED
THIS DRAWING IS THE SOLE						
PROPERTY OF INTER DYNE SYSTEMS.						BARREL ENDS
ANY REPRODUCTION IN PART OR						
AS A WHOLE WITHOUT THE WRITTEN						OTV: NI/A
PERMISSION OF INTER DYNE						QTY: N/A
SYSTEMS IS PROHIBITED.						•

INTER DYNE SYSTEMS, INC 676 E. Ellis Rd., Norton Shores, MI 49441 Phone: 231-799-8760 Fax: 231-799-9690

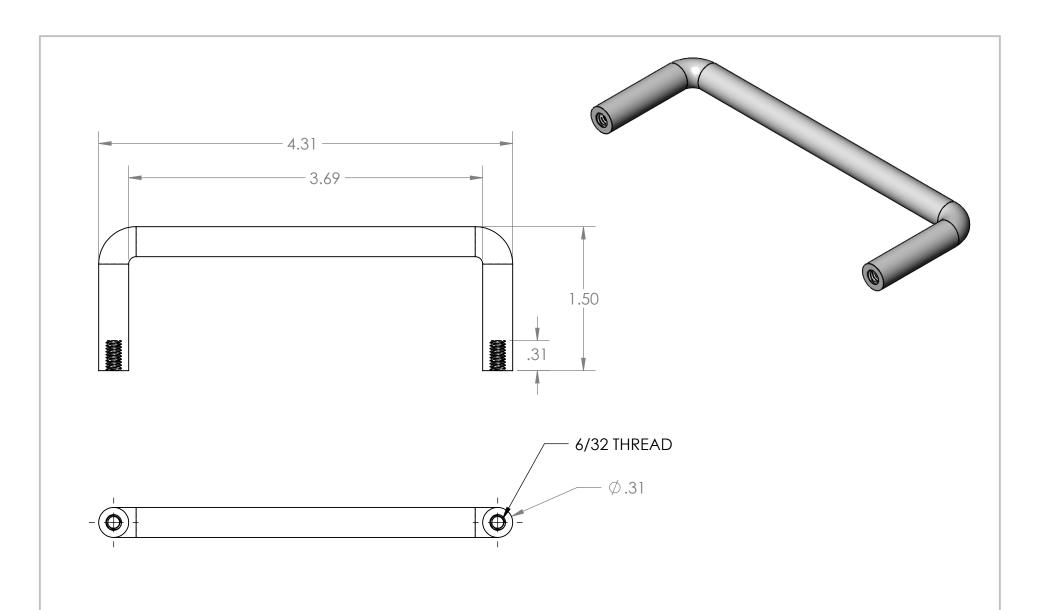
PART NO.

SS 5 KNUCKLE INSET HINGE

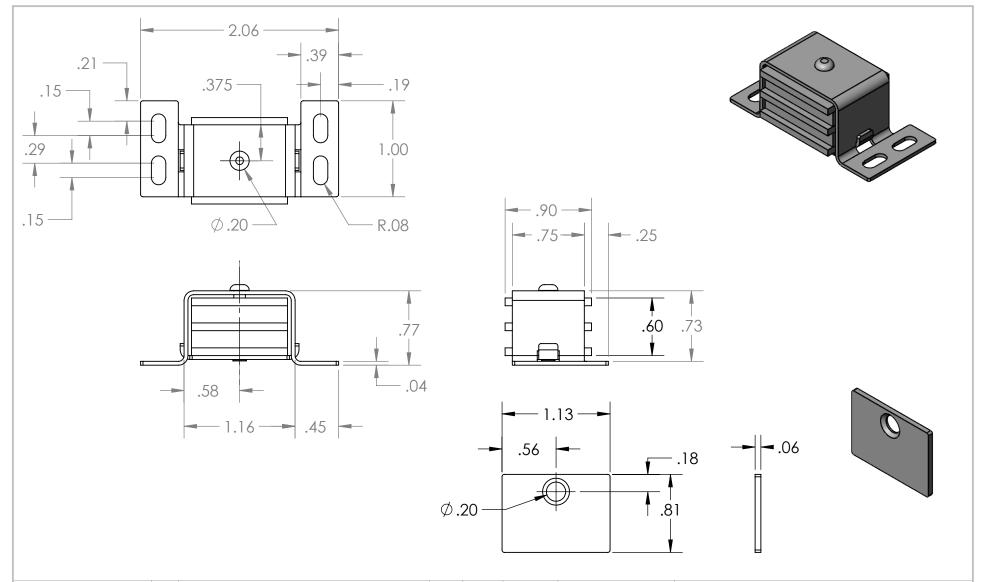
MATERIAL: FINISH:



B					00111111211101					
DIMENSIONS ARE IN INCHES TOLERANCES: ANGULAR ±2.50°	Α	SUBMITTALS SENT	JJF	01/13/21		INTER DYNE				
ONE-PLACE ±0.5 TWO-PLACE ±0.13						/7/ 5 5	SYSTEMS, INC			
1WO-1 EACE 10.13						676 E. El Phone: 2	lis Rd., Norton Shores, MI 49441 231-799-8760 Fax: 231-799-9690			
PROPRIETARY AND CONFIDENTIAL										
THE INFORMATION CONTAINED IN						PART NO.				
THIS DRAWING IS THE SOLE						.,				
PROPERTY OF INTER DYNE SYSTEMS.						T2 223 11/11 V T2	EEL FR5000 ASSY			
ANY REPRODUCTION IN PART OR						214111FF22 21	EEL LKOUUU ASST			
AS A WHOLE WITHOUT THE WRITTEN					OTV. NI / A					
PERMISSION OF INTER DYNE					QTY: N/A	A A TEDIAL.	FINICI I.			
SYSTEMS IS PROHIBITED.					•	MATERIAL:	FINISH:			



UNLESS OTHERWISE SPECIFIED:	REV.	REVISION DESCRIPTION	DRAWN	CHECKED	DATE	COMMENTS:	MA INTED DVNE
DIMENSIONS ARE IN INCHES TOLERANCES:	Α	SUBMITTALS SENT	JJF		01/11/21		INTER DYNE
ANGULAR ±2.50° ONE-PLACE ±0.5 TWO-PLACE ±0.13							SYSTEMS, INC
							676 E. Ellis Rd., Norton Shores, MI 49441 Phone: 231-799-8760 Fax: 231-799-9690
THE INFORMATION CONTAINED IN							PART NO.
THIS DRAWING IS THE SOLE							
PROPERTY OF INTER DYNE SYSTEMS. ANY REPRODUCTION IN PART OR							300-SERIES SS HANDLE
AS A WHOLE WITHOUT THE WRITTEN						QTY: N/A	
PERMISSION OF INTER DYNE SYSTEMS IS PROHIBITED.						QII. N/A	MATERIAL: FINISH:



	REV.	REVISION DESCRIPTION	DRAWN	CHECKED	DATE	COMMENTS:	
DIMENSIONS ARE IN INCHES TOLERANCES: ANGULAR ±2.50°	Α	SUBMITTALS SENT	JJF		01/11/21		(
ONE-PLACE ±0.5 TWO-PLACE ±0.13							
PROPRIETARY AND CONFIDENTIAL							D 4
THE INFORMATION CONTAINED IN							PA
THIS DRAWING IS THE SOLE							
PROPERTY OF INTER DYNE SYSTEMS.							1
ANY REPRODUCTION IN PART OR							
AS A WHOLE WITHOUT THE WRITTEN						OTV. NI / A	
PERMISSION OF INTER DYNE						QTY: N/A	
SYSTEMS IS PROHIBITED.						,	MA



INTER DYNE SYSTEMS, INC 676 E. Ellis Rd., Norton Shores, MI 49441 Phone: 231-799-8760 Fax: 231-799-9690

PART NO.

676A120 MAGNETIC LATCH

MATERIAL:

FINISH:

